Analysis of Students' Performance

School-based and HSLC & HSSLC Examinations 2023



Performance of School (Govt. & Private) for the last five years



Nagaland Board of School Education Kohima Website : www.nbsenl.edu.in I am pleased to present a report on the Analysis of the performance of Candidates in Internal and External Assessments at the HSLC and HSSLC Examinations 2023 with special focus on the candidates who have applied for rescrutiny. In the analysis, a comparison of the Midterm Examination and Final Examination 2023 has also been made.

Assessment is an integral part of learning. Teaching, learning and assessment cannot be separated. Assessment of the students helps teachers to measure the effectiveness of their classroom teaching by determining/linking the students' performance to the learning objectives or outcomes. So also, to identify students' strengths and weaknesses and the gaps that they may have in the learning process, and to give remedial measures so as to help the students to learn better.

It has been observed that there is an increasing trend of Needs Improvement category of students applying for re-scrutiny. Usually, the applicants are those who have not performed well or secured single digit mark in subjects like Mathematics, Science and/or Social Sciences, and securing just the qualifying mark, i.e. (40-50) % in other subjects. It has been found that their marks remain unchanged after re-scrutiny.

This study is an attempt to evaluate the overall performance of candidates, i.e. their expectations at the Final Examinations conducted by the Board and their achievements/performances in Internal Assessments conducted by the schools.

Some features and key focus of this report are:

- 1. Subject-wise re-scrutiny Applicants performances at the Internal, Midterm Examination and Final HSLC Examination 2023.
- 2. Re-scrutiny Applicants performance at the Internal, Midterm and Final HSSLC Examinations 2023.
- 3. Depiction of Overall performance at the Internal, Midterm and Final Examinations to know where the different categories of Performances stand.
- 4. Percentages of Consistent and Inconsistent Performances at the Internal and External Assessments.
- 5. Percentage of different mark range of Internal and External Marks.
- 6. Performance at HSLC and HSSLC Examinations for the last five years, from 2019-2023.

I hope this relative study will help to identify where the different categories of Performances stand in relation to their achievements at Internal and External Assessments in different subjects.

Though extreme care has been taken to make the report error free, I shall be grateful if any mistake or omission detected in the book can be brought to our notice. Your valuable feedback on the study is welcomed.

madde an a

Dated:

(Asano Sekhose) Chairman

Contents

HSLC

1.	Performance Analysis of Re-scrutiny Applicants at the Internal, Midterm Examination and Final HSLC Examination: Introduction	1
2.	Re-scrutiny Applicants performance at the Internal, Midterm Examination and Final HSLC Examination 2023	1-4
3.	Overall Percentage of HSLCE 2023 Re-scrutiny Applicants Performance	5-6
4.	Percentages of Consistent and Inconsistent Performance in Internal and External Assessments	6-7
5.	Percentage of different mark range of Internal and External Marks secured at HSLC 2023	7-9
6.	Performance at HSLC Examination for the last five years, from 2019-2023	10-13

HSSLC

1.	Re-scrutiny Applicants performance at the Internal, Midterm Examination and Final HSSLC Examination 2023	14-16
2.	Overall Percentage of HSSLCE 2023 Re-scrutiny Applicants Performance	16-17
3.	Percentages of Consistent and Inconsistent Performance in Internal and External Assessments	17-18
4.	Percentage of different mark range of Internal and External Marks secured at HSSLC 2023	19-25
5.	Performance at HSSLC Examination for the last five years, from 2019-2023	26-34

Performance Analysis of Re-scrutiny Applicants at the Internal, Midterm Examination and Final HSLC Examination 2023

Introduction:

This is a comparative study of the performance of Re-scrutiny Applicants at the Midterm Examination and Final HSLC Examination 2023, taking both Internal and External Assessments into consideration.

The aim of this study was to:

- 1. show the impact of the two types of assessments on students' achievement,
- 2. look into the performance of Re-scrutiny Applicants at the Internal and External Assessments,
- 3. look into the candidates' expectations at the Final Examination, given their performances in Internal Assessments.

Re-scrutiny Applicants performance at the Internal, Midterm Examination and Final HSLC Examination 2023:

Mathematics

Applicant	Internal	External (80 marks)		
Number	(20 marks)	Mid Term	Final	
1	17	10	11	
2	14	1	12	
3	20	37	76	
4	15	45	2	
5	15	5	9	
6	15	16	8	
7	12	2	12	
8	17	16	1	
9	18	5	4	
10	15	2	18	
11	20	30	19	
12	16	35	9	
13	20	50	45	
14	14	9	5	
15	14	4	2	
16	17	32	13	
17	20	32	55	

Note:

1. Applicant No. 4 secured 15 (which is 75%) in Internal, whereas marks secured in Midterm and Final Examinations were 45 (which is 56.25%) and 2 (which is 2.5%) respectively. This shows an Inconsistent Performance.

It may be noted that the mark *remained unchanged* after re-scrutiny. The marks secured at school-based assessments are not consistent with the Board Examination. This jarring variation in the performances leads us to question what could be the reason for the poor performance. Could it be the type of questions administered in the examinations, or assessments at the school level not conforming to the Board's design of questions papers, or are marks inflated? The problem with mark inflation is that, students who receive both higher grades and leeway at school-based assessments are unaware that their work is not up to the standard.

2. Applicant No. 3 secured 20 (which is 100%) in Internal, whereas marks secured in Midterm and Final Examinations were 37 (which is 46.25%) and 76 (which is 95%), respectively. This shows a Consistent Performance.

Even though, the performance was consistent throughout the academic year, it did not meet the applicant's expectations and he/she applied for re-scrutiny. It may be noted that the mark *remained unchanged* after re-scrutiny. Further, it may be inferred that the applicant does not have proper estimation of his/her own ability/performance.

External (80 marks) Internal (20 marks) **Midterm** Final 15 26 19 17 34 19 13 20 21 20 67 67 68 65 20 19 67 55 19 64 60

Science

English

Total applicants: 27

Internal	External (80 marks)				
(20 marks)	Mid Term	Final			
16	19	10			
17	37	10			
17	29	12			
15	46	4			
16	15	13			
15	15	8			

20	75	74
14	26	18
16	8	13
17	32	7
17	20	37
17	8	8
20	39	59
20	34	69
18	32	16
17	32	45
15	20	4
15	6	б
20	60	49
19	37	48
20	48	68
20	54	63
17	14	32
14	3	3
18	16	16
20	42	59
20	61	67

Social Sciences

Internal	External (80 marks)
(20 marks)	Mid Term	Final
15	10	18
17	20	13
20	34	54
18	34	15
18	32	58
20	61	56
16	17	20
15	17	8
20	25	13
18	16	8

Second Language

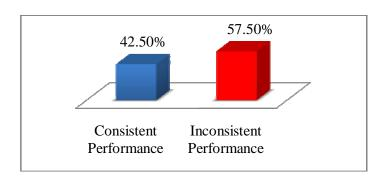
Total applicants: 12

	Internal	External (80 marks)			
Sub	(20 marks)	Mid Term	Final		
E	19	27	20		
E	18	65	56		
E	16	33	17		
Т	20	58	74		
E	20	65	67		
E	20	66	67		
E	20	66	61		
E	20	74	68		
E	20	69	63		
E	20	65	64		
E	19	62	45		
Н	20	76	71		

Sixth/Vocational Subjects

	Internal	External (80 marks)
Sub	(20 marks)	Mid Term	Final
MV	37	37	7
IV	46	42	41
EE	15	43	17
EE	16	64	20
EE	20	35	12
FI	30	64	54
MS	30	62	56

Overall Percentage of HSLCE 2023 Re-scrutiny Applicants Performance:



FINDINGS:

It is found that, there is significant difference between Re-scrutiny Applicants who had *Consistent Performance* in Internal and Final Assessments, both in Midterm Examination and Final Examination 2023, and those whose performance reduced by upto 40% at the Final Examination as compared to the Midterm Examination, labeled as *Inconsistent Performance*.

Consistent Performance:

The Overall Percentage of HSLC 2023 Re-scrutiny Applicants that had Consistent Performance in Internal and Final Assessments, both in Midterm Examination and Final Examination 2023, is 42.50%.

In spite of achieving consistent performance, the marks/grade secured in the Final HSLC Examination 2023 by these groups of students didn't meet their high expectations and applied for re-scrutiny.

Inconsistent Performance:

The Overall Percentage of HSLC 2023 Re-scrutiny Applicants that had Inconsistent Performance in Internal and Final Assessments, both in Midterm Examination and Final Examination 2023, is 57.50%.

This group of students demonstrated very good performances in Internal Assessments and Midterm Examination, but scored comparatively very low marks in the Final HSLC Examination 2023. If proper assessment is not done at the school level and students are given inflated marks in the Internal, students will not have a fair idea of their abilities.

<u>REMARKS</u>:

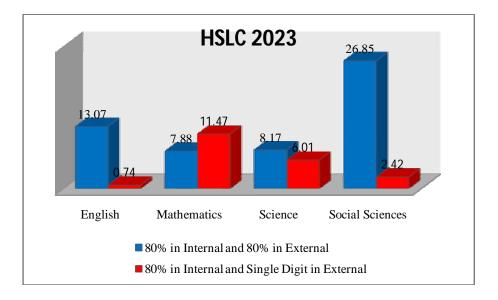
Schools should put in more effort to identify the gaps among the students and focus on the individual needs of the child. Proper assessment must be done at the school level, keeping in mind the syllabus and design of question papers of the Board.

The evaluation process of the Board's Examinations gets challenging and time consuming due to the correction of random markings by some Inconsistent Examiners. As such, Heads of Institutions must ensure that assessment done by the teachers at school level are consistent and gives true picture of performance and abilities of the student.

Necessary steps should be taken to identify the strengths and weaknesses of the students and remedial interventions given at various stages of education to address the varied needs and also motivate students to perform better.

Percentages of Consistent and Inconsistent Performance in Internal and External Assessments:

HSLC	80% in Internal and 80% in External	80% in Internal and Single Digit in External	
English	13.07	0.74	
Mathematics	7.88	11.47	
Science	8.17	6.01	
Social Sciences	26.85	2.42	



HSLC Examination 2023:

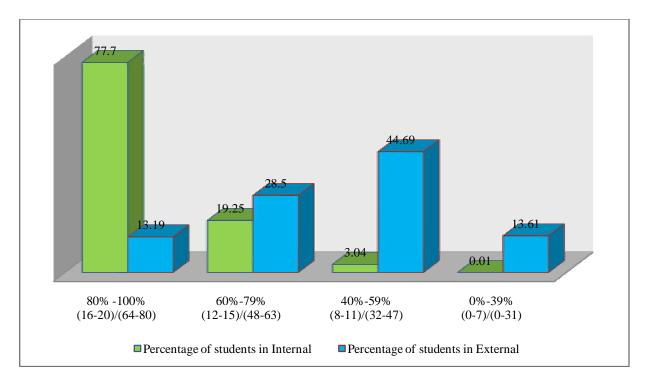
In Social Sciences, English and Science, candidates who are scoring 80% in both Internal and External Assessments are higher than those scoring 80% in Internal and Single Digit in External.

Whereas, in Mathematics, the percentage of candidates scoring 80% in Internal and Single Digit in External Assessment is comparatively higher. This gives an indication of either inconsistency in the student's performance or the school-based assessment system, which needs to be relooked by all concerned stakeholders.

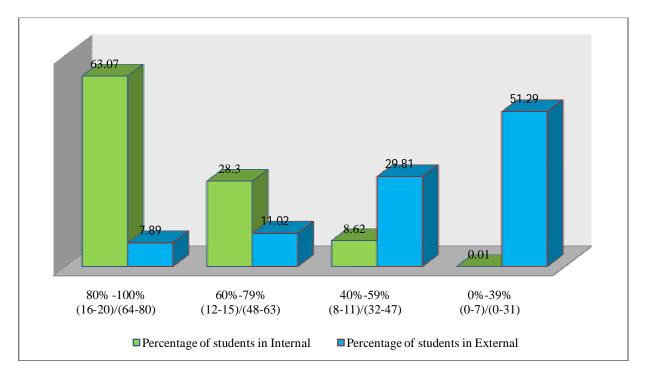
Percentage of different mark range of Internal and External Marks secured at HSLC 2023

			Internal			External			
Subject	Appeared	80-100% (16-20)	60-79% (12-15)	40-59% (8-11)	0-39% (0-7)	80-100% (64-80)	60-79% (48-63)	40-59% (32-47)	0-39% (0-31)
English	23798	77.70	19.25	3.04	0.01	13.19	28.50	44.69	13.61
Mathematics	23713	63.07	28.30	8.62	0.01	7.89	11.02	29.81	51.29
Science	23759	70.04	24.59	5.37	0.01	8.24	15.56	43.85	32.35
Social Sciences	23734	78.24	18.83	2.93	0.01	27.40	24.21	29.85	18.54

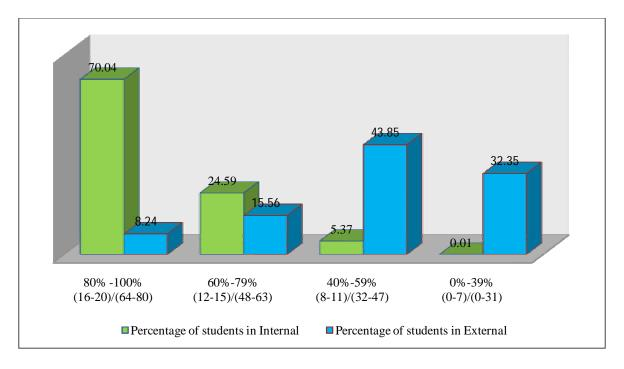
English



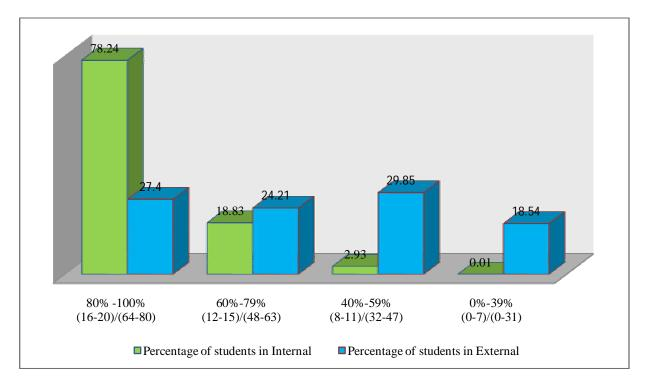
Mathematics



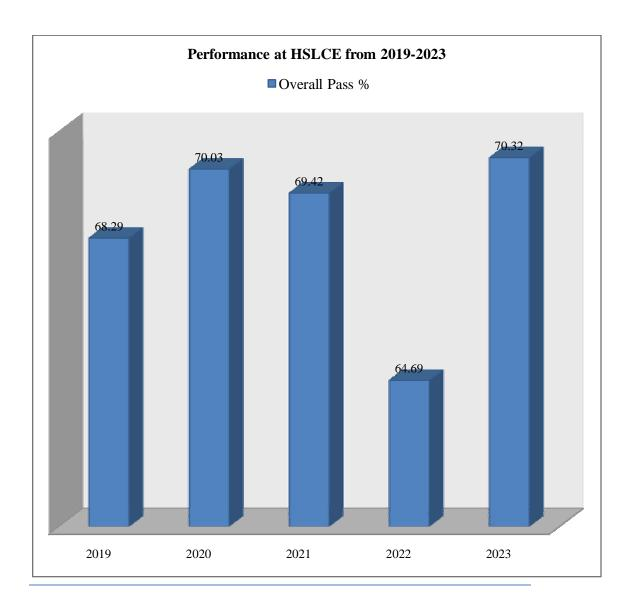
Science

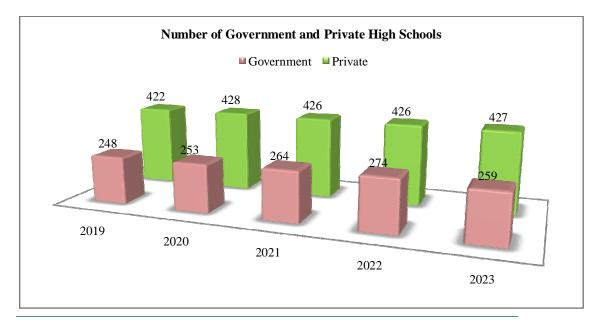


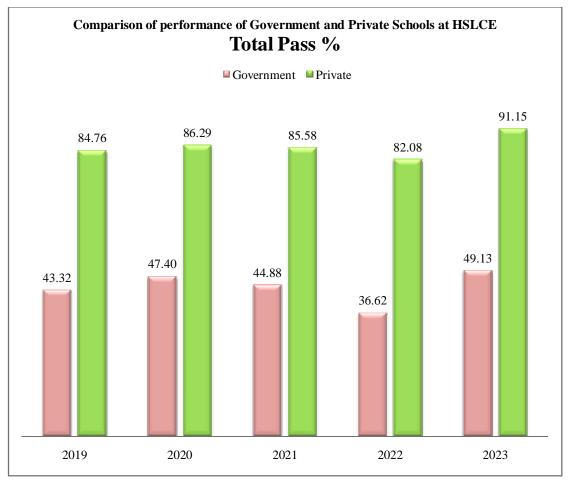
Social Sciences

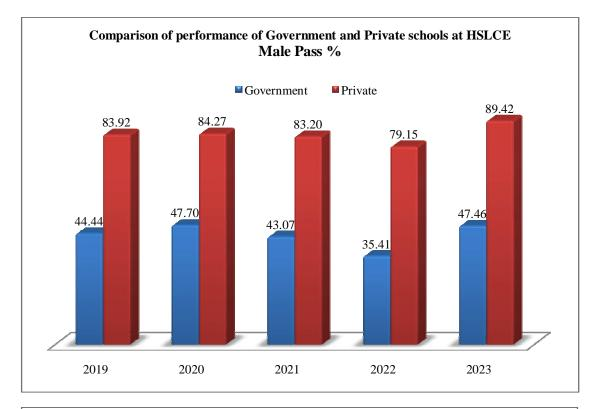


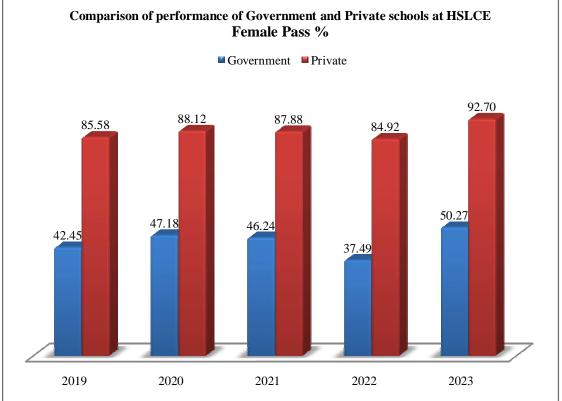
Performance at HSLC Examination for the last five years, from 2019-2023

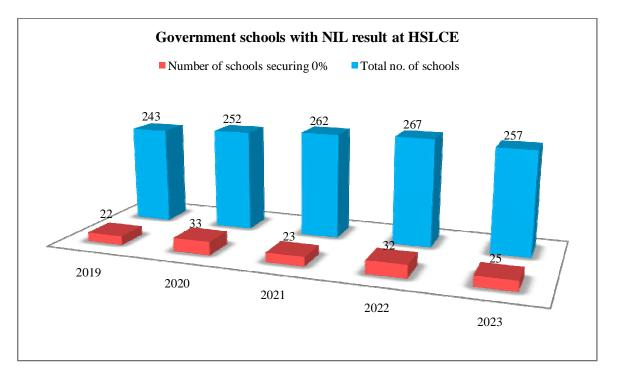


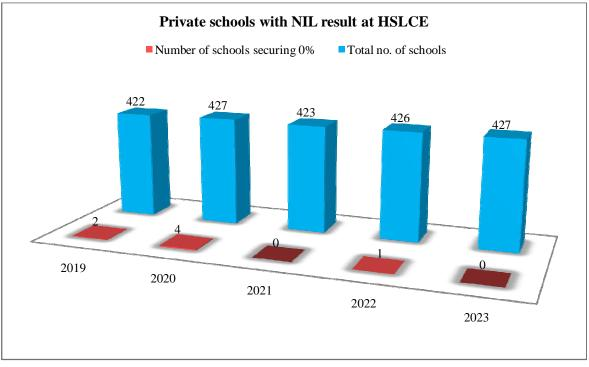












Re-scrutiny Applicants performance at the Internal, Midterm Examination and Final HSSLC Examination 2023:

English

Total applicants: 3

Internal (20 marks)	External (80 marks)			
Internal (20 marks)	Mid Term	Final		
20	64	68		
20	67	53		
19	39	27		

Alternative English/MILs

Total applicants: 3

Internal (20 marks)	External (80 marks)		
Internal (20 marks)	Mid Term	Final	
20	58	54	
20	45	56	
20	48	48	

Fundamentals of Business Mathematics

Total applicants: 1

Internal (20 marks)	External (80 marks)				
Internar (20 marks)	Mid Term	Final			
16	12 6				

Political Science

Total applicants: 3

Internal	External (80 marks)			
(20 marks)	Mid Term	Final		
19	11	19		
20	48	30		
20	58	72		

Sociology

Internal (20 montra)	External (80 marks)		
Internal (20 marks)	Mid Term	Final	
20	61	63	
20	78	71	

History

Total applicants: 5

Internal (20 marks)	External (80 marks)				
Internal (20 marks)	Mid Term	Final			
20	15	10			
17	10	9			
20	62	74			
20	74	73			
20	72	73			

Economics

Total applicants: 2

Internal (20 marks)	External (80 marks)			
Internal (20 marks)	Mid Term Final			
19	2	14		
19	6	11		

Education

Total applicants: 2

Internal (20 marks)	External (80 marks)					
Internal (20 marks)	Mid Term	Final				
16	7	5				
20	37 73					

Physics

Total applicants: 2

Internal (30 marks)	External (70 marks)					
Internar (30 marks)	Mid Term Final					
27	26	36				
24	24 10					

Chemistry

Total applicants: 4

Internal (20 marks)	External (70 marks)			
Internal (30 marks)	Mid Term	Final		
28	8	8		
30	33	37		
26	36	8		
30	23	8		

Total applicants: 2

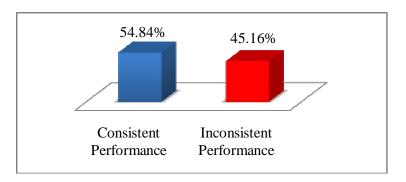
Biology

Internal (20 marks)	External (70 marks)					
Internal (30 marks)	Mid Term	Final				
28	9	12				
27	18 11					

Mathematics

Internal (20 marks)	External (80 marks)			
Internal (20 marks)	Mid Term	Final		
16	17	29		
20	53	76		

Overall Percentage of HSSLCE 2023 Re-scrutiny Applicants Performance:



FINDINGS:

It is found that, there is a significant difference between Re-scrutiny Applicants who had *Consistent Performance* in Internal and Final Assessments, both in Midterm Examination and Final Examination 2023, and those whose performance reduced by upto 40% at the Final Examination as compared to the Midterm Examination, labeled as *Inconsistent Performance*.

Consistent Performance:

The Overall Percentage of HSSLC 2023 Re-scrutiny Applicants that had Consistent and Plausible Performances in Internal and Final Assessments, both in Midterm Examination and Final Examination 2023, is **54.84%**.

In spite of achieving consistent performance, the marks secured in the Final HSSLC Examination 2023 by these groups of students didn't meet their high expectations and therefore applied for re-scrutiny.

Inconsistent Performance:

The Overall Percentage of HSSLC 2023 Re-scrutiny Applicants that had Inconsistent Performance in Internal and Final Assessments, both in Midterm Examination and Final Examination 2023, is **45.16%**.

This group of students demonstrated very good performances in Internal Assessments and Midterm Examination, but scored comparatively very low marks in the Final HSSLC Examination 2023. If proper assessment is not done at the school level and students are given inflated marks in the Internal, students will not have a fair idea of their abilities.

<u>REMARKS</u>:

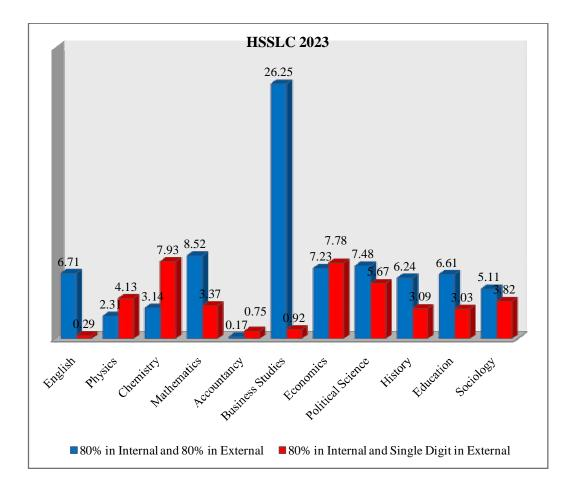
Schools should put in more effort to identify the gaps among the students and focus on the individual needs of the child. Proper assessment must be done at the school level, keeping in mind the syllabus and design of question papers of the Board.

The evaluation process of the Board's Examinations gets challenging and time consuming due to the correction of random markings by some Inconsistent Examiners. As such, Heads of Institutions must ensure that assessment done by the teachers at school level are consistent and gives true picture of performance and abilities of the student.

The findings are also indicative that consistency in the performance could be achieved with good foundation given at primary and elementary level of education.

HSSLC	80% in Internal and 80% in External	80% in Internal and Single Digit in External
English	6.71	0.29
Physics	2.31	4.13
Chemistry	3.14	7.93
Mathematics	8.52	3.37
Accountancy	0.17	0.75
Business Studies	26.25	0.92
Economics	7.23	7.78
Political Science	7.48	5.67
History	6.24	3.09
Education	6.61	3.03
Sociology	5.11	3.82

Percentages of Consistent and Inconsistent Performance in Internal and External Assessments:



HSSLC Examination 2023:

In English, Mathematics, Business Studies, Political Science, History, Education and Sociology, candidates who are scoring 80% in both Internal and External Assessments are higher than those scoring 80% in Internal and Single Digit in External.

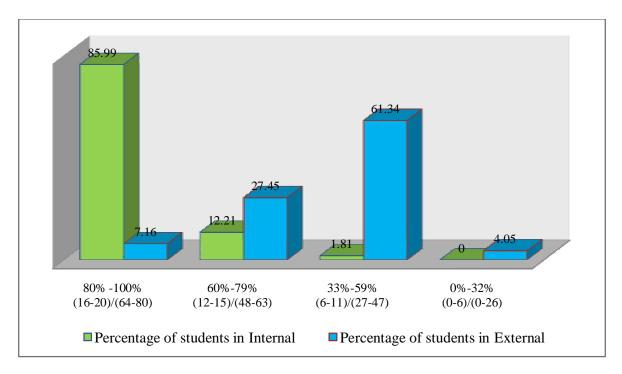
Whereas, in Physics, Chemistry, Accountancy and Economics, the percentages of candidates scoring 80% in Internal and Single Digit in External Assessment are comparatively higher. This gives an indication of either inconsistency in the student's performance or the school-based assessment system, which needs to be relooked by all concerned stakeholders. Teachers must shift focus on testing the competencies of the learners which will enable the students to perform better with clarity of the concepts.

			Internal				External			
Subject	Appeared	80-100% (16-20)	60-79% (12-15)	33-59% (6-11)	0-32% (0-5)	80-100% (64-80)	60-79% (48-63)	33-59% (32-47)	0-32% (0-31)	
English	15893	85.99	12.21	1.81	0.00	7.16	27.45	61.34	4.05	
Mathematics	2347	90.03	7.20	2.77	0.00	8.52	19.56	56.28	15.64	
Business Studies	1200	91.33	8.42	0.25	0.00	26.33	26.75	38.25	8.67	
Economics	5115	84.16	14.08	1.76	0.00	7.47	15.76	49.76	27.02	
Political Science	12125	82.24	15.22	2.53	0.00	7.65	19.04	49.61	23.70	
History	12157	82.53	14.77	2.70	0.00	6.33	24.22	54.41	15.04	
Education	10568	83.61	12.81	3.58	0.00	6.69	23.77	53.73	15.81	
Sociology	7980	83.18	14.64	2.18	0.00	5.15	15.09	58.21	21.55	

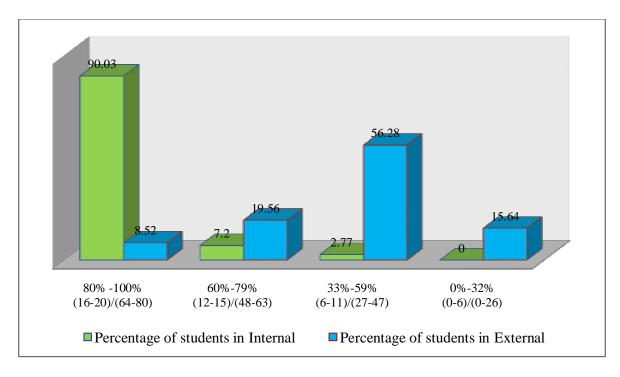
Percentage of different mark range of Internal and External Marks secured at HSSLC 2023

		Internal				External			
Subject	Appeared	80-100% (24-30)	60-79% (18-24)	40-59% (11-17)	0-39% (0-11)	80-100% (56-70)	60-79% (42-55)	30-59% (21-41)	0-29% (0-20)
Physics	2423	94.68	4.79	0.54	0.00	2.31	16.63	72.80	8.25
Chemistry	2421	95.33	4.17	0.50	0.00	3.14	14.04	71.13	11.69
Accountancy	1204	76.83	16.28	6.89	0.00	23.09	27.91	42.52	6.48

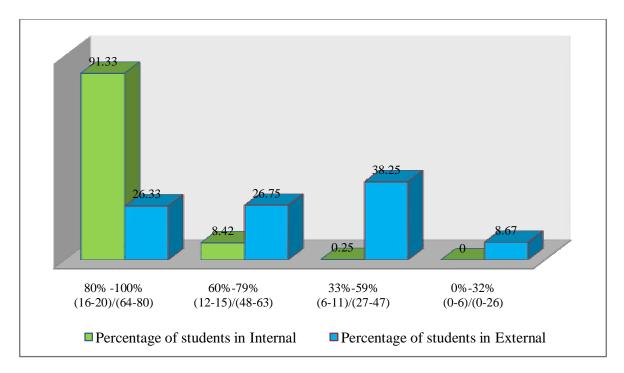
English



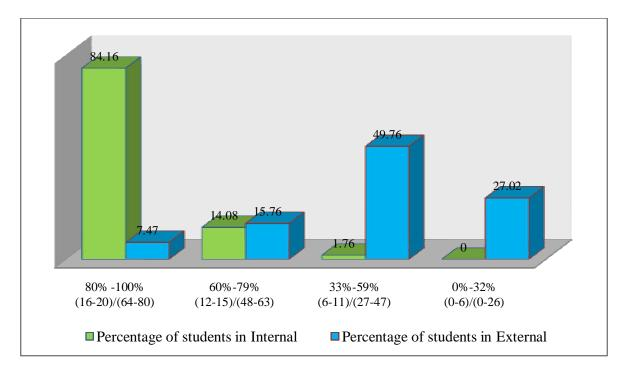
Mathematics



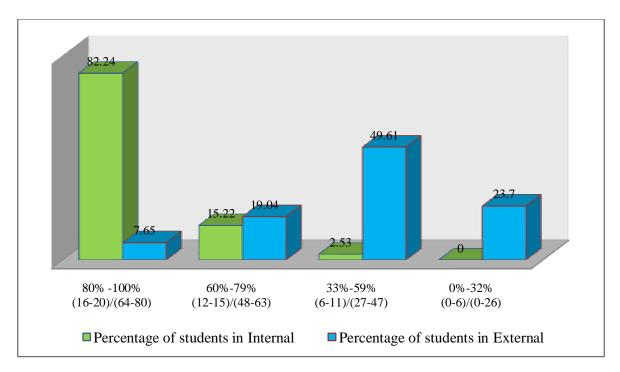
Business Studies



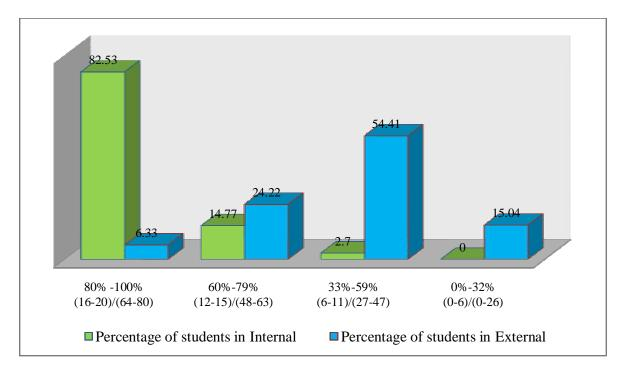
Economics



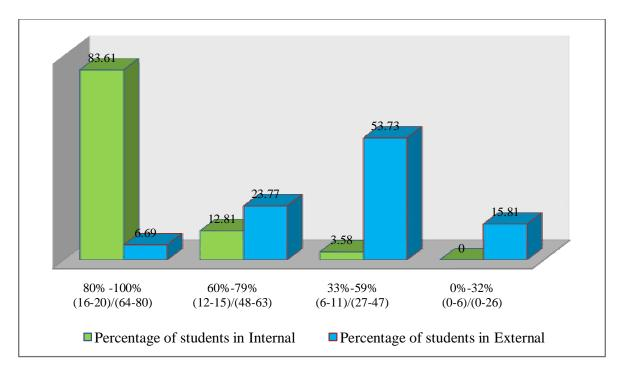
Political Science



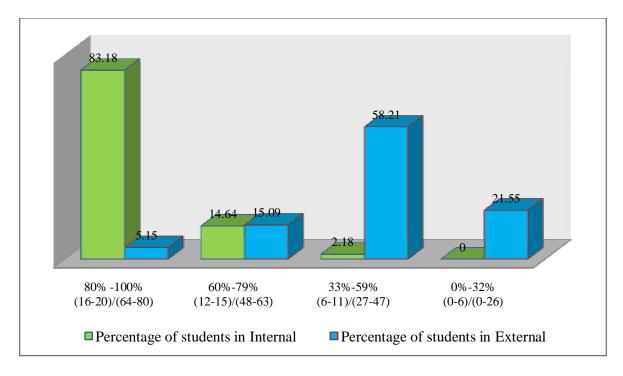
History



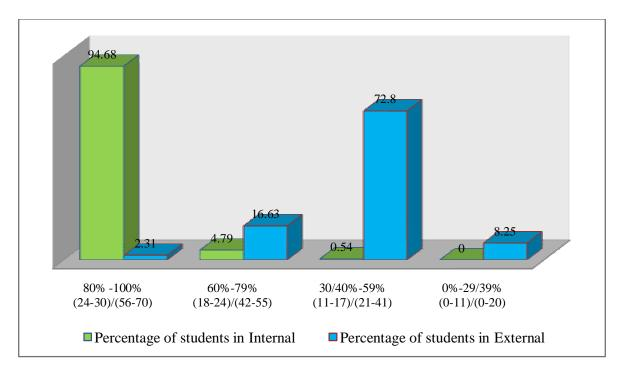
Education



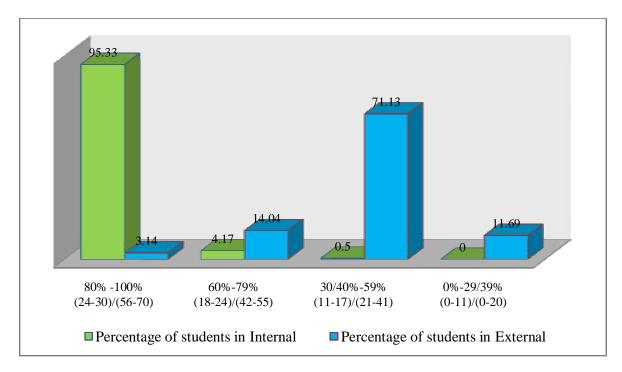
Sociology



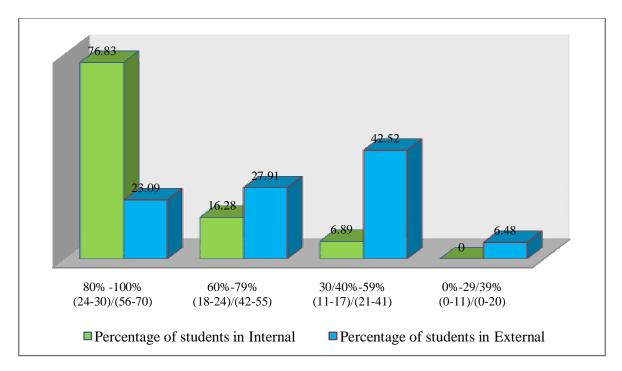
Physics



Chemistry



Accountancy



Performance at HSSLC Examination for the last five years, from 2019-2023

